

# STATUS OF WOMEN BROWARD COUNTY 2023

The Status of Women in Broward County Report 2023 is the second biennial report that tracks disparities between women and men and progress toward closing the gender gap. The 2023 Report tracks women's progress in Broward County based on educational attainment, economic development, and overall health and safety.



**Broward County Population (2021): 1,930,983** 




50.9% Women



49.1% Men





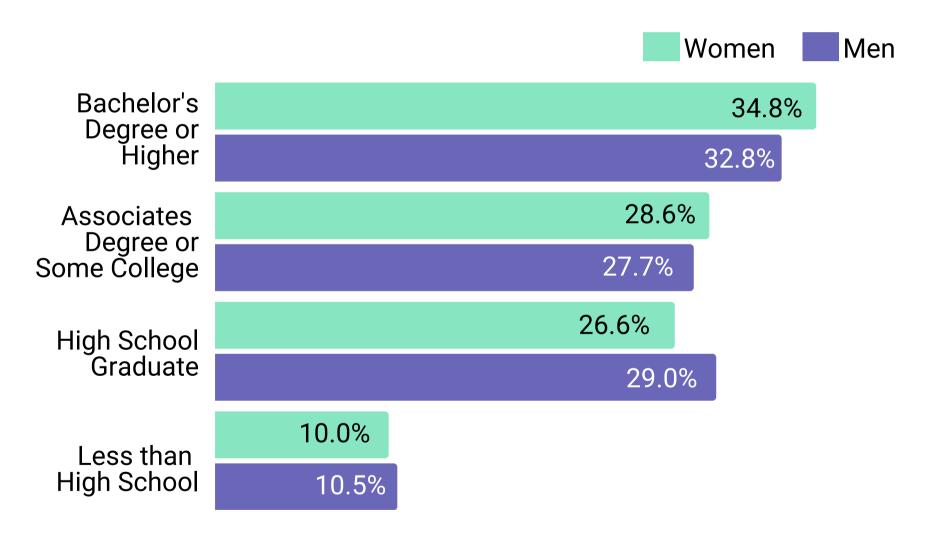


Jorge M. Pérez Metropolitan Center Steven J. Green School of International & Public Affairs

# **Education**

Between 2019 and 2021, the proportion of women with a bachelor's degree or higher increased by 9.2%.

#### **Highest Level of Educational Attainment by Gender (2021)**



Even though more women obtained a higher education, the wage gaps between women and men with a bachelors degree was 22.2% and 26.7% for those with a graduate or professional degree.



### **Median Household Income**

\$65,747 lian Household

Median Household Income

\$95,416
Married Couple
Family

\$46,058

Woman Householder (with no spouse present)

\$57,497

Man Householder (with no spouse present)

## **Poverty**

241,133 Broward residents in 2021 lived below the poverty threshold. Of these, 53.9% were women.

12.6%

13.3%

11.9%

**Overall Poverty Rate** 

**Women's Poverty Rate** 

**Men's Poverty Rate** 



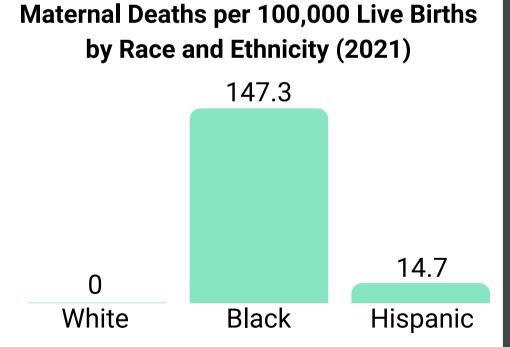


### **Maternal Health**

The insurance coverage rates for both women and men increased between 2019 and 2021.

Even though more women obtained health insurance, maternal health disparities across racial and ethnic groups persisted.

The rate of mothers with no prenatal or only third trimester care and the rate of infant deaths per 1,000 births have not significantly improved since 2018.



Sources: Florida Health Charts, Florida Department of Health

# STATUS OF WOMEN BROWARD COUNTY 2023

### **Economic Opportunity**

Women



Median Earnings for Full-time Workers (2021)

\$45,692

\$51,584



11.4% Earnings Gap



Sources: ACS 1-Year Estimates, U.S. Census Bureau

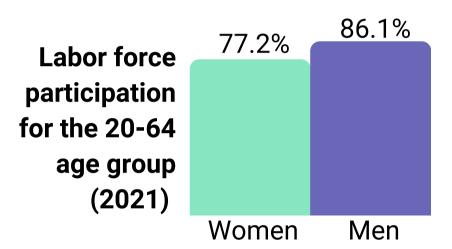




# **Labor Force and Occupation Characteristics**

Between 2019 and 2021, the labor force population aged 16 years and older declined by approximately 15,000.

The labor force in 2021 was 50.6% women and 49.4% men.



### **Top Three Occupations with the Largest Earnings Gap (2021)**

34.4%

**Occupations** 

Healthcare Practitioners and Technical

27.8%

Natural Resources, Construction, and Maintenance Occupations 23.1%

Management,
Business, Science,
and Arts Occupations



# **Broward County Government Employees**

**Median Earnings and Gap (2022)** 







\$61,505 \$60,172  $\longrightarrow$  median earnings gap in favor of women

> The proportion of full-time women Broward County Government employees increased from 43.2% in 2020 to 43.7% in 2022.

Women were the majority in only two job families, administrative and professional.



