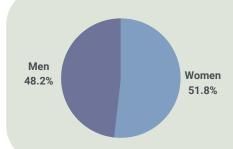


# THE STATUS OF WOMEN IN THE **CITY OF MIRAMAR REPORT 2022**

## POPULATION CHARACTERISTICS



As of 2020, the City of Miramar had 134,721 residents. The three major racial and ethnic groups were:

White Alone (Not Hispanic or Latino): 8.0%

**Black or African American Alone: 42.4%** 

Hispanic or Latino (of any race): 41.1%

### **WORKING AGE POPULATION**

**WOMEN ARE THE MAJORITY OF THE PRIME WORKING AGE** POPULATION.



### INDIVIDUAL AND HOUSEHOLD INCOME

**NO WHITE (NON HISPANIC OR LATINO) MARRIED COUPLES WITH CHILDREN** LIVED BELOW THE POVERTY **LINE IN 2020.** 

### **POVERTY RATES BY SEX**

11.7%

Of Residents Live in Poverty

11 6%

Of Men Live in Poverty 11.8%

Of Women Live in Poverty

# HIGHER The medians for Miramar's

CONSISTENTLY

households were consistently higher across all characteristics, compared to Broward County's.

### **MEDIAN HOUSEHOLD INCOME**

\$100,188

Married Couple with Own Children under 18 \$68,977

Male Householder (No Spouse Present) with Own Children under 18 31.2% below married couples \$41,327

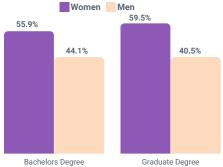
Female Householder (No Spouse Present) with Own Children under 18 58.8% below married couples

# **EDUCATIONAL ATTAINMENT**

### HIGHER EDUCATION (Rates represent attainment as of 2020).

A HIGHER PROPORTION OF WOMEN THAN MEN **HAVE BACHELOR'S** 

**DEGREES OR HIGHER.** 



Younger generations of women are entering fields of study traditionally dominated by men.

Of women in the 25-39 with a bachelor's education hold a degree in science, engineering, and related fields.

Of women 25-39 have a degree in education compared to the 1% of men.



## **ECONOMIC OPPORTUNITY**

**PAY EQUITY** 

5.6% **WAGE GAP FOR FULL-TIME** EMPLOYEES.



\$46,144

Median Farnings

for Full-Time Male

**Employees** 

\$43,571



Median Earnings for **Full-Time Female** Employee

Women

Men

### **25.8% WAGE GAP**

**PUBLIC ADMINISTRATION** 

THE INDUSTRY WITH THE **HIGHEST WAGE GAP** 


**35.3% WAGE GAP TRANSPORTATION** 

THE OCCUPATION WITH

THE HIGHEST WAGE GAP

**PAY EQUITY FOR FULL-TIME CITY EMPLOYEES** 

THERE ARE DISPARITIES IN REPRESENTATION AND **PAY AMONG FEMALE AND** MALE CITY OF MIRAMAR **EMPLOYEES.** 



**INDIVIDUALS ARE** WOMEN, YET 61% OF CITY **EMPLOYEES ARE MEN.** 

**51% OF ALL EMPLOYED** 

### **WORKFORCE PARTICIPATION**

74,497 residents are employed in the City of Miramar, 51.3% women and 48.7% men.

59.5% OF ALL **PART-TIME EMPLOYEES AND 48.8% OF ALL FULL-TIME EMPLOYEES WERE WOMEN.** 



**Participation** 

**Force Participation** 

**PART-TIME VS. FULL-TIME** Full-time 26.6% 73.4% 19.0% 81.0%

### **INDUSTRIES AND OCCUPATIONS**

Women are the majority of workers in only 2 industries: 73.8% in "Educational services and healthcare and

- health care services"
- 55.2% in "Finance and insurance, and real estate and rental and leasing"

# SAFETY

**MIRAMAR'S TOTAL CRIME INDEX HAS STEADILY DECLINED BETWEEN 2015 AND 2020.** 

Total reports decline by 18% between 2019-2020. However, during that same period, reports of rape and aggravated assaults increased by 51.7% and 16.9%, respectively.

The occupation with the highest proportion of women is "Healthcare support occupations"

